

Stackable L3 Managed Switch Datasheet

MODEL: SX6632YF



Overview

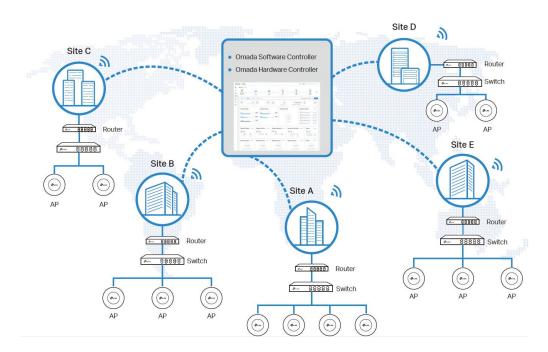
TP-Link's Omada Stackable L3 switches provide a wide range of switches, from Gigabit RJ45 ports to 25 Gbps SFP28 slots. They can be used at the core layer, aggregation layer, or access layer of large enterprise and campus networks. The switches include optional PoE+ support, highly scalable Layer 3 routing, and dual power supplies for mission-critical networks

Omada Solution



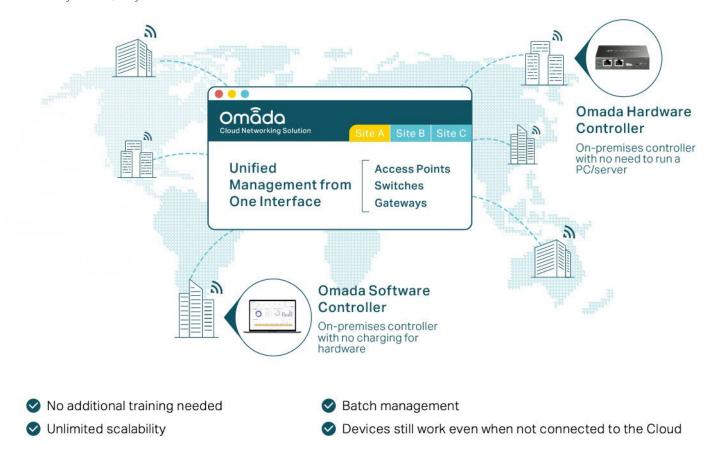
Software Defined Networking (SDN) with Cloud Access

Omada Software Defined Networking (SDN) platform integrates network devices, including access points, switches and gateways, providing 100% centralized cloud management. Omada creates a highly scalable network——all controlled from a single interface. Seamless wireless and wired connections are provided, ideal for use in hospitality, education, retail, offices, and more.



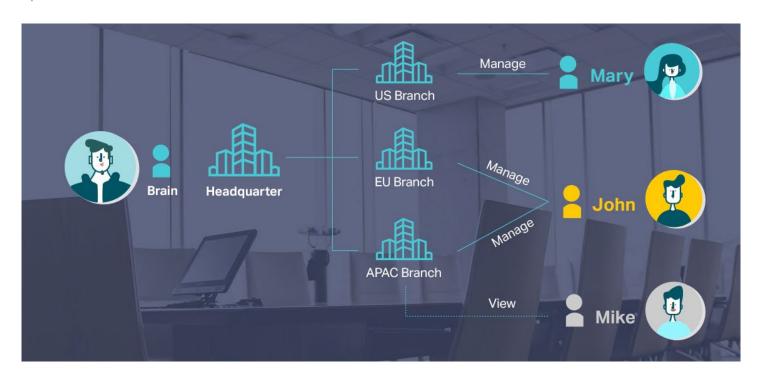
Hassle-Free Centralized Cloud Management

100% centralized cloud management of the whole network from different sites——all controlled from a single interface anywhere, anytime.



Assign Different Management Roles

Multi-user privilege assignment is available to increase management efficiency and security. Multi-person management, multi-level permissions, and the ability to add admins as needed, enable flexible network operation and maintenance.

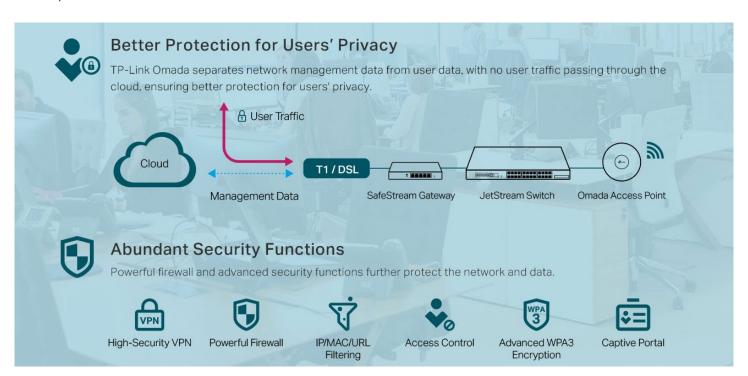


Easy and Intelligent Network Monitoring

The easy-to-use dashboard makes it easy to see your real-time network status; check network usage and traffic distribution; receive network condition logs, abnormal event warnings, and notifications; or even track key data for better business results. Network topology helps IP admins quickly see and troubleshoot connection at a glance.



Comprehensive Protection for the Whole Network



Switch Product Features

High-Speed and Flexible Connectivity

The aggregation switches are equipped with 25 Gbps SFP28 slots and provide up to 820 Gbps switching capacity per unit.

Abundant Layer 3 Capabilities

Static Routing, RIP, OSPF, and ECMP come with abundant Layer 3 routing protocols that support a scalable network. Multicast routing protocols guarantee efficient routing for multicast groups. DHCP Server and DHCP Relay are also supported.

Highly Available

Physically stack for built-in redundancy and performance. Redundant power supplies and fans make it an ideal choice for reliable networking architecture. VRRP allows a group of switches to dynamically back up each other. ERPS supports rapid protection and recovery in a ring topology.

Numberous L2+ features

The L3 managed switches support a complete lineup of L2 features, including 802.1Q VLAN, Port Mirroring, STP/RSTP/MSTP, Link Aggregation Control Protocol and 802.3x Flow Control function. Any more, the switch provides advanced features for network maintenance. Such as Loopback Detection, Cable Diagnostics and IGMP Snooping. IGMP snooping ensures the switch intelligently forward the multicast stream only to the appropriate subscribers while IGMP throttling & filtering restrict each subscriber on a port level to prevent unauthorized multicast access.

ISP Features

The L3 managed switches support a bundle of ISP features such as 802.3ah OAM, DDM, sFlow, QinQ, L2PT PPPoE ID Insertion, IGMP authentication etc. 802.3ah OAM and Device Link Detection Protocol (DLDP) functions improve monitor and troubleshoot Ethernet networks, help facilitate network management. DDM(Digital Diagnostic Monitoring) function helps view the status of SFP modules inserting to the Switch and to configure alarm settings, warning settings, temperature threshold settings, voltage threshold settings, bias current threshold settings, TX power threshold settings, and Rx power threshold settings.

Enterprise Level Management Features

TP-Link's new Omada L3 managed switches are easy to use and manage. It supports various user-friendly standard management features, such as intuitive web-based Graphical User Interface (GUI), industry-standard Command Line Interface (CLI), SNMP (v1/v2c/v3), and RMON. This allows the switch to provide valuable status information and send reports on abnormal events. It also supports Dual Image and Dual Configuration to provide improved reliability and network uptime.

Low-Carbon and Eco-Friendly

The newest chip brings lower energy consumption. The CPU reasonably adjusts workload according to the situation of data forwarded via ports and further reduces power consumption. Smart fans regulate the rotation speed flexibly based on the temperature, guaranteeing lower power consumption.

Specifications

Hardware F	eatures & Performance	
Product Picture		
Model		SX6632YF
Intertace		26 × 1/10G SFP+ Slots* 6 × 10/25G SFP28 Slots
	Console Ports	1 × RJ45 + 1 × USB Type C
	Management Port	1 × RJ45
General	USB Ports	2 × USB 3.0
	Flash	2×4 MB Nor + 8 GB EMMC
	DRAM	8GB DDR4
	Processor	Quad-core ARM @1.2GHz CPU
	Switching Capacity	820 Gbps
	Forwarding Bandwidth	410 Gbps
	Packet Forwarding Rate	610.1 Mpps
	MAC Address Table	128 K
	Packet Buffer	8 MB
Performance	Stacking Port	25G SFP28 slot (all uplink ports can be used as stacking ports)
	Stacking bandwidth	Up to 300 Gbps (6 stacking ports)
	Stacking number (max)	8 (4 at Omada controller mode)
	Compatible models for stacking	SX6632YF
	Transmission Method	Store and Forward
	Jumbo Frame	9 KB
	Power Supply	100−240 V~50/60 Hz
	Redundant Power Supply	Max 2 hot swappable power supply module (shipping with one PSM550-AC module by default)**
	Suitable Power Supply Module	PSM550-AC
	Max Power Consumption	86.7 W (110 V/60 Hz)
	Max Heat Dissipation	295.85 BTU/hr (110 V/60 Hz)
	Standby Power Consumption	31.4 W (220 V/50 Hz)
	Noise	1× PSM550-AC power supply module: Min: 34.9 dBA @ 1m 25 °C Max: 61.7 dBA @ 1m 25 °C
	Fan Quantity	4 hot swappable fan modules, N+1 redundant
	Airflow	Front-to-back
Physical & Environmet	Surge Protection	Service port: ±6 kV in common mode Power port: ±4 kV in differential mode; ±4 kV in common mode
LIMIOIIIIEL	ESD Protection	Air: ±15 kV, Contact: ±8 kV
	MTBF	724,732 h @ 25 °C
	Dimensions (W x D x H)	17.3 × 15.0 × 1.7 in (440 × 380 × 44 mm)
	Installation	Rackmount
	Operating Temperature & Altitude	-5 °C to 50 °C (23 °F to 122 °F) @ 300 meters -5 °C to 45 °C (23 °F to 113 °F) @ 2,000 meters -5 °C to 40 °C (23 °F to 104 °F) @ 3,000 meters
	Storage Temperature	-40 °C to 70 °C (-40 °F to 158 °F)
	Operation Humidity	10% to 90% RH, non-condensing
	Storage Humidity	5% to 90% RH, non-condensing
	Certification	CE, FCC, RoHS

^{*}No more than six 10G RJ45 SFP+ modules are supported. And it is recommended to have one column interval between every two 10G RJ45 SFP+ modules.

^{**}An additional power supply module needs to be purchased separately.

Software Features		
Model		(6632YF
SDN Support	Support Omada Hardware ControllerAutomatic Device DiscoveryBatch ConfigurationBatch Firmware Upgrading	Intelligent Network MonitoringAbnormal Event WarningsUnified ConfigurationReboot Schedule
Stacking	 Basic Feature Topology Hot Plug in/out Global Fabric Config Unit ID Config Stack Status/Error-Info 	 Fabric Port Config Port Config Port Status Max Stacking Number: 8
L3 Features	 IP Interfaces: - IPv4: Max 256, IPv6: Max 256 Static Routing - IPv4: Max 2,048, IPv6: Max 1,024 Host Route Table: Max 15,300 entries RIP: Version v1/v2, Max 102,400 - RIPng: Max 51,200 OSPF: Version v2/v3; - v2: Max 102,400 - v3: Max 51,200 VRRP: Version v2/v3, Max 64 groups ECMP: 256 entries, max 32 ECMP Nexhops per Destination 	 Static ARP 1,024 static entries Dynamic ARP 24,576 dynamic entries Proxy ARP DHCP Server: Max 8K IP Pools Max 1,000 Manual Binding Entries DHCP Relay: Relayed Interface Relayed VLAN
L2 Features	Link Aggregation Static link aggregation 802.3ad LACP Up to 8 ports per group Up to 120 LAG Groups Spanning Tree Protocol 802.1d STP 802.1w RSTP 802.1s MSTP Up to 64 MSTI instances (4 at Omada controller mode) STP Security: TC Protect, BPDU Filter, BPDU Protect, Root Protect, Loop Protect Loopback Detection Port based VLAN based Flow Control 802.3x Flow Control	 Supports 4,093 IGMP groups ERPS: Up to 64 ERPS rings Mirroring Port Mirroring CPU Mirroring One-to-One Many-to-One Tx/Rx/Both RSPAN Mac Address MAC Address Table Static MAC: Max 128 entries Dynamic MAC Address: Max 128K entries Filtering MAC Address: Max 128 entries Virtual MAC (only supported in standalone mode)
Multicast	IGMP Snooping IGMP v1/v2/v3 Snooping Fast Leave IGMP Snooping Querier IGMP Authentication L2 Multicast Table Dynamic Multicast: Max 4,093 entries Static Multicast: Max 4,093 entries IGMP Authentication Static Multicast IP Multicast VLAN Registration (MVR): Max 4,093 entries	 MLD Snooping MLD v1/v2 Snooping Fast Leave MLD Snooping Querier Static Group Config Limited IP Multicast Multicast Filtering: 256 profiles and 16 entries per profile PIM-DM (IPv4) Max 1,024 Multicast Route Entries
VLAN	VLAN Group (802.1q VLAN) - Max 4K VLAN Groups 802.1Q Tagged VLAN MAC VLAN entries: 200 Multicast VLAN Management VLAN VLAN VPN (QinQ): Max 256 entries GVRP	 Protocol VLAN: Protocol Template 16, Protocol VLAN 12 entries VLAN VPN VLAN Mapping VLAN Replace Voice VLAN Private VLAN
QoS	Class of Service - 8 Queues of Priority - Port Priority - IEEE 802.1p Priority - DSCP Priority - Queue Min-Bandwidth - Schedule Mode (SP, WRR, SP+WRR)	 Bandwidth Control Rate Limit Storm Control User-Defined OUI Smoother Performance Action for Flows QoS remark (802.1P Remark, DSCP Remark)

Software Features		
Model		SX6632YF
ACL	• MAC ACL - Source MAC - Destination MAC - VLAN ID - User Priority - Ether Type • IP ACL - Source IP - Destination IP - Fragment - IP Protocol - TCP Flag - TCP/UDP Port - DSCP/IP TOS • Combined ACL • IPv6 ACL • Policy - Mirroring - Redirect - Rate Limit - QoS Remark • ACL apply to Port/VLAN • Time-based ACL	- default template: IPv4 ACL Rules: 900 entries MAC ACL Rules: 900 entries Combined ACL: 900 entries IPv4 Source Guard: 899 entries - IPv4 access template: IPv6 ACL Rules: 0 entries MAC ACL Rules: 900 entries Combined ACL: 1500 entries IPv4 Source Guard: 1024 entries - IPv6 access template: IPv4 ACL Rules: 0 entries MAC ACL Rules: 600 entries IPv6 ACL: 750 entries IPv6 Source Guard: 749 entries - omada template: IPv4 ACL Rules: 0 entries MAC ACL Rules: 0 entries Combined ACL: 1800 entries IPv6 ACL: 450 entries
Security	 Port Isolation CPU-Deffend ARP Inspection (Dynamic ARP Inspection) DoS Defend IP-MAC-Port Binding -1,024 Entries DHCP Snooping ARP Inspection IPv4 Source Guard IPv6-MAC Port Binding -1,024 Entries DHCPv6 Snooping ND Detection ND Detection ND Snooping IPv6 Source Guard DHCP Filter Static/Dynamic Port Security Up to 64 MAC addresses per port 	Broadcast/Multicast/Unknown-unicast Storm Control - kbps/ratio control mode 802.1X - Port base authentication - Mac base authentication - VLAN Assignment - MAB - Guest VLAN - Support RADIUS authentication and accountability AAA (including TACACS+) Secure web management through HTTPS with SSLv3/TLS 1.2 Secure Command Line Interface (CLI) management with SSHv2 IP/Port/MAC based access control
ISP Features	802.3ah Ethernet Link OAML2PT (Layer 2 Protocol Tunneling)PPPoE ID Insertion	Device Link Detect Protocol (DLDP)sFlowDDM
Management	Web-based GUI Web-Based HTTP or HTTPS TFTP/TFTPv6 File System Debug CLI Console Telnet Telnetv6 SNMP V1/v2c/v3 SNMP Trap SNMP Inform RMON (1, 2, 3, 9 groups) Link Layer Discovery Protocol (LLDP) VCT (Virtual Cable Test) System IP Static IP DHCP Client 802.1ab LLDP/LLDP-MED DHCP Auto Install	 Maintenance - CPU/Memory Monitor - System Log - Cable Test - Ping/Tracert - Pingv6 - ICMP/ICMP v6 • Time Setting - NTP - DST • System Tools - Dual Image - Config Restore/Backup - Firmware Upgrade - System Reboot/Reset • User Management - User Settings - Access Level - Password Recorvery Settings • SDM Template
MIBs	 MIB II (RFC1213) Interface MIB (RFC2233) Ethernet Interface MIB (RFC1643) Bridge MIB (RFC1493) P/Q-Bridge MIB (RFC2674) RMON MIB (RFC2819) 	 RMON2 MIB (RFC2021) RADIUS Accounting Client MIB (RFC2620) RADIUS Authentication Client MIB (RFC2618) Remote Ping, Traceroute MIB (RFC2925) Support TP-Link Private MIB

Ordering Information

Host Switch	
Model	Description
SX6632YF	Omada 26-Port 10G Stackable L3 Managed Aggregation Switch with 6 25G Slots

Power Supply Module	
Model	Description
PSM550-AC	550 W AC Power Supply Module

SFP/SFP+/SFP28 Module	
Model	Description
SM311LS	Gigabit SFP module, Single-mode, LC interface, Up to 20km distance
SM311LM	Gigabit SFP module, Multi-mode, LC interface, Up to 550m distance
SM321A	Gigabit WDM Bi-Directional SFP Module, single-mode, LC connector, TX: 1550 nm/RX: 1310 nm, 20 km
SM321A-2	Gigabit WDM Bi-Directional SFP Module, single-mode, LC connector, TX: 1550 nm/RX: 1310 nm, 2 km
SM321B	Gigabit WDM Bi-Directional SFP Module, single-mode, LC connector, TX: 1310 nm/RX: 1550 nm, 20 km
SM321B-2	Gigabit WDM Bi-Directional SFP Module, single-mode, LC connector, TX: 1310 nm/RX: 1550 nm, 2 km
SM5110-LR	10GBase-LR SFP+ LC Transceiver, single-mode, LC connector, 1310nm, 10 km
SM5110-SR	10GBase-SR SFP+ LC Transceiver, multi-mode, LC connector, 850nm, 300 m
SM6110-SR	25GBase-SR SFP28 LC Transceiver, MMF (Multimode fiber), LC connector, 850 nm, 100 m
SM6110-LR	25GBase-LR SFP28 LC Transceiver, SMF (Single-mode fiber), LC connector, 1310 nm, 10 km

Direct Attach Cable	
Model	Description
SM6220-1M	1 Meter 25G SFP28 Direct Attach Cable
SM5220-1M	1 Meter 10G SFP+ Direct Attach Cable
SM5220-3M	3 Meter 10G SFP+ Direct Attach Cable

RJ45 SFP/SFP+ Modules	
Model	Description
SM331T	1000BASE-T RJ45 SFP Module
SM5310-T	10GBASE-T RJ45 SFP+ Module

MC Series Media Converter		
Model	Description	
MC210CS	Gigabit Single-Mode Media Converter, up to 20 km, chassis mountable	
MC200CM	Gigabit multi-mode SC SFP Transceiver, up to 550 m, chassis mountable	
MC200L	Gigabit SFP slot supporting mini-GBIC modules, chassis mountable	
MC1400	14-slot power supply chassis for TP-LINK MC Series Media Converter, 19-inch rack-mountable	

FC Series Media Converter		
Model	Description	
FC111A-20	100Mbps Single-Mode WDM Media Converter, up to 20 km, TX:1550nm, RX:1310nm, chassis mountable	
FC111B-20	100Mbps Single-Mode WDM Media Converter, up to 20 km, TX:1310nm, RX:1550nm, chassis mountable	
FC311A-2	Gigabit Single-Mode WDM Media Converter, up to 2 km, TX:1550nm, RX:1310nm, chassis mountable	
FC311B-2	Gigabit Single-Mode WDM Media Converter, up to 2 km, TX:1310nm, RX:1550nm, chassis mountable	
FC311A-20	Gigabit Single-Mode WDM Media Converter, up to 20 km, TX:1550nm, RX:1310nm, chassis mountable	
FC311B-20	Gigabit Single-Mode WDM Media Converter, up to 20 km, TX:1310nm, RX:1550nm, chassis mountable	
FC1400	14-slot power supply chassis for TP-LINK FC Series Media Converter, 19-inch rack-mountable	

The model featured in this guide may be unavailable in your country or region. Visit TP-Link website for local sales information: www.tp-link.com.

Specifications are subject to change without notice. All the brands and product names are trademarks or registered trademarks of their respective holders. @ 2024 TP-Link